

## ROAD SAFETY







### WORKSHEET, PENCIL, VIDEO LINK <a href="https://www.youtube.com/watch?">https://www.youtube.com/watch?</a>

**Instructions**: There are 2 introductory tasks to begin to discuss road safety which parents and pupils can do at home.

The 'Green Cross Code' helps us to know how to cross the road safely. See if you can work out the missing words in the first task. Look at the number of letters in brackets for a clue.



The answers are found at the bottom of the second page.

Road signs give all road users important information to keep us safe and help us to get to our destination. In task 2 see if you can match up the road signs with the correct meanings.

#### **Green Cross Code**

FIND A	_ PLACE TO CROSS (4	4)		,
STAND ON TH	HE PAVEMENT NEAR	THE (4)		
LOOK ALL RO	UND FOR TRAFFIC A	ND (6)		
IF TRAFFIC IS	COMING - LET IT	THEN LOOK AI	LL ROUND AGA	IN (4)
WHEN THERE	IS NO TRAFFIC NEA	R, WALK	ACROSS T	HE ROAD (8)
KEEP	AND	FOR TRAFFIC	WHILE CROSS	ING (7) & (9)

Enjoy this activity? Use #stayhomestayactive and tag us @SustransNI on Facebook and Twitter



### ACTIVE SCHOOL TRAVEL

# GETTING TO KNOW ROAD SIGNS

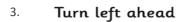






Children going to or from school








Route for pedestrians to place shown



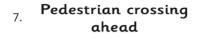
No cycling 5.













Keep left



#### **Answers:**